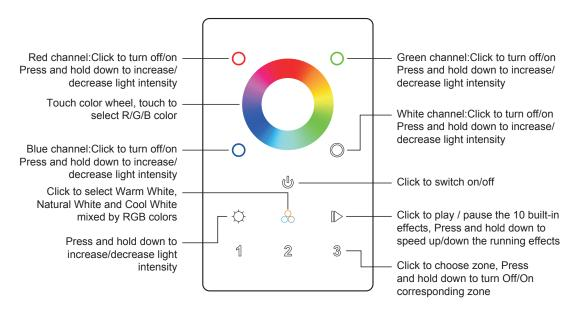


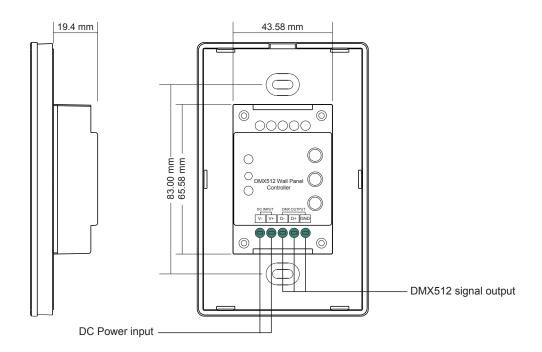
# **RGBW DMX MASTER CONTROLLER**

# **INSTALLATION GUIDE**

**Model: RGBW-DMX-WC** 



#### Front side



Back side

# **PRODUCT DATA**

Output Signal	DMX512 signal
Power Supply	12-24VDC
Power consumption	< 20 mA
Operating temperature	0-40°C
Relative humidity	8% to 80%
Dimensions	75x120x29.1mm

- Touch sensitive
- · Glass interface(white & black)
- Standard DMX512 Signal output
  Control RGBW color
- Control 3 zones synchronously and separately
- Waterproof grade: IP20

# **SAFETY & WARNINGS**

- DO NOT install with power applied to device.
- DO NOT expose the device to moisture.

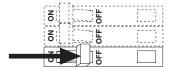
# **INSTALLATION**



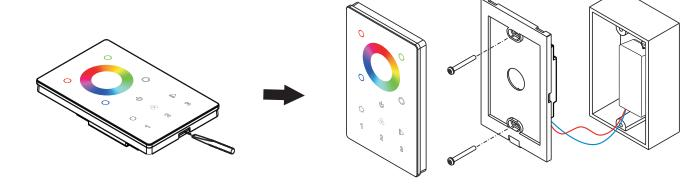
**TURNING OFF POWER** 



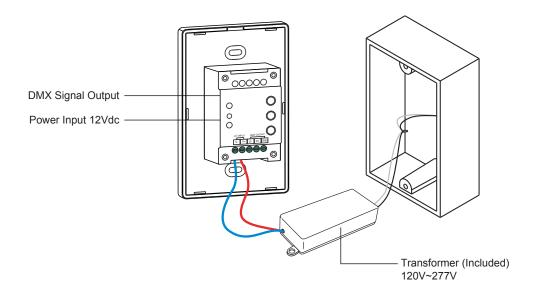
WARNING: Electric Shock Hazard. May result in serious injury or death. Turn power OFF at circuit breaker prior to installation.



# **INSTALL COMPONENTS**



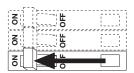






# TURN POWER ON AT CIRCUIT BREAKER

Install Additional Components, Verify Connections and turn main power ON at breaker.



# SYSTEM WORKING IMPROPERLY?

Turn power OFF at circuit breaker and verify all connections. Review WIRING and TROUBLESHOOTING

